Your Trustworthy Industrial IoT Partner



K USR IOT

- · Official Shop: https://shop.usriot.com/
- · Inquiry Email: inquiry@usriot.com
- · For Strategic Partnership: ceo@usr.cn
- · Floor 12 and 13, CEIBS of Maolingshan, Lixia District, Jinan, Shandong, China
- · Skype / WhatsApp : +86 13405313834





YouTube

Facebook

Industrial IoT Gateways Ranked First in China by Online Sales for Seven Consecutive Years*

Data from China's Industrial IoT Gateways Market Research in 2023 by Frost & Sulliva



Industrial IoT Gateways Ranked First in China by Online Sales for Seven Consecutive Years*

*Data from China's Industrial IoT Gateways Market Research in 2023 by Frost & Sullivan

National "little giant" Firms

National High-Tech Enterprise

Shandong Gazelle Enterprise



28M\$ Funding

28 Million Dollars Series A B C Rounds Total 97 Countries

97+ Countries using our products

15 M⁺

15 M+ Devices deployed worldwide

3 Business

USR IOT networks,
USR IIOT solutions, PUSR EMS

2 Factories

Jinan/Suzhou

Your Trustworthy Industrial IoT Partner

Leading industrial IoT software and hardware solutions provider

Shandong USR IOT Company Limited

COMPANY PROFILE

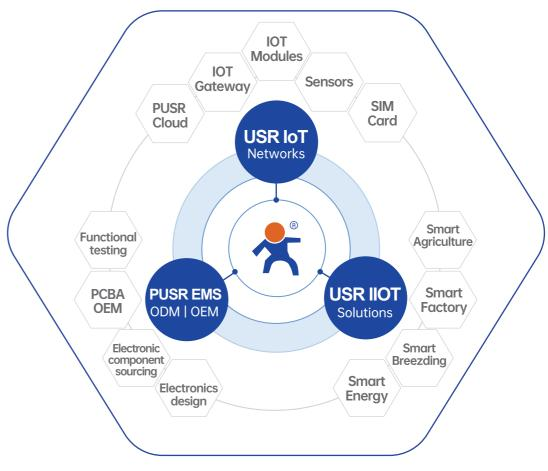
With more than 600 employees and nearly \$28 million in financing

Has own factory with full industry chain service capabilities from chips to cloud.

Provides customers with communication gateways, networking modules, cloud platforms and IoT solutions



Corporate Video





FACTORY OVERVIEW

10000

Suzhou: 7755 Square Meters(m²) Jinan: 3400 Square Meters(m²)

1000

Component placements per Day: 10 Million pcs Capacity/Month: More than hundreds of million

R&D staff

SMT lines



Factory Video









Professional

Multi-layer PCB board design and various RF tuning capabilities

Quality

ISO9001:2015 certification IATF16949:2016 certification

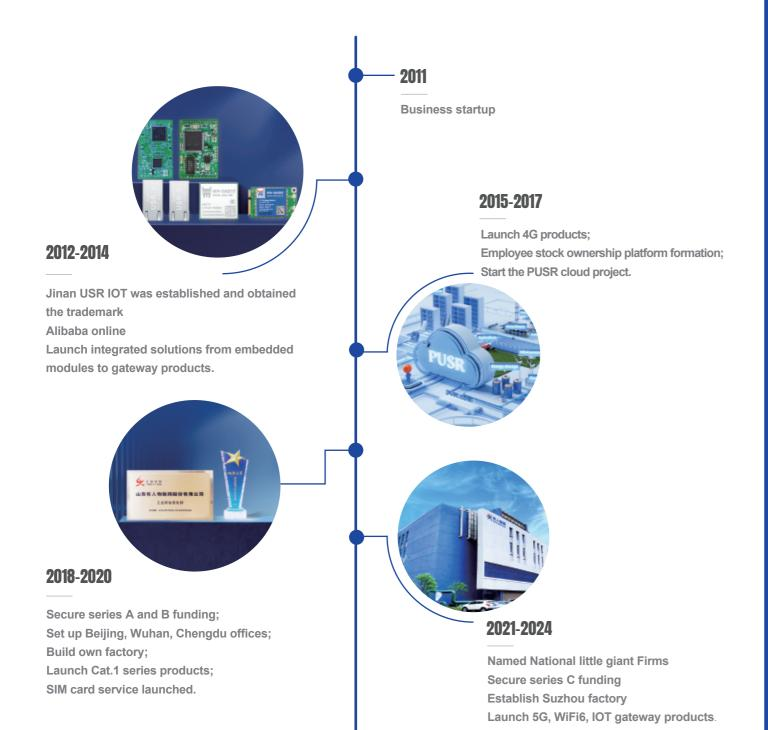
Delivery Time

Two factories,Professional supply chain management.



CONTENT

COMPANY HISTORY



Company Introduction	01
Factory Overview	03
Company History	05
Business Layout	07
Industrial Network Infrastr	ucture
Industrial Router 5G Industrial Router	09
	09
5G Industrial Router	09 15
5G Industrial Router 4G Industrial Router	
5G Industrial Router 4G Industrial Router Ethernet Switch Industrial Switch	

Industrial Edge Control	
Industrial IoT Gateway	23
M Series Open Source Gateway	
Industrial Device Networking	J
Serial to ETH/WiFi/Cellular	29
Industrial 4G Modems Serial to Ethernet Serial to WiFi	
LoRa/ Swarm Networking	39
LoRaWAN/Swarm AD hoc network Swarm Converter	
IoT Modules	43
loT Platform	
Network Management SIM Card	45
ODM/EMS	
Industry Product	47



YOUR TRUSTWORTHY INDUSTRIAL IOT PARTNER



Industrial Router

| 5G Industrial Router











Wide Bandwidth



Qualcomm Soluition

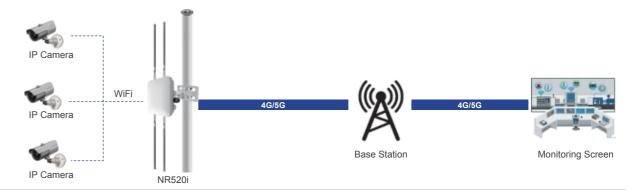


Gigabit Port



Surveillance Monitoring Solution

The NR520i is IP67 waterproof, enabling the device to work in harsh environments. With wireless connectivity, one network can be leveraged to provide video surveillance, WiFi.With low-latency, wireless connectivity, you can quickly and efficiently create secure networks for remote video surveillance in parks, farms, and ranches.





Smart Port Networking Project

PUSR 5G routers enable wireless remote access through the 5G base station. The oil temperature and pressure in the gearbox, along with the limit information of the mechanical transmission mechanism, as well as the deceleration and stop signals, are transmitted to the data center via the 5G router.



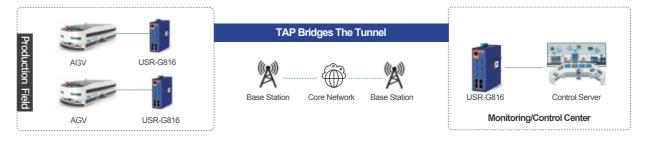
Case Video





Smart AGV Project

5G industrial routers provide wireless Internet access for AGV robots in motion. They offer high speed, large bandwidth, and low latency, enabling quick transmission of data, video, audio, and other information to the cloud platform for timely responses.



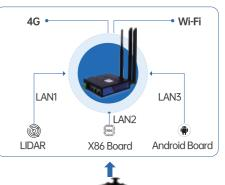






Cleaning Robot Network

The robot's LiDAR and motherboard communicate in real time through USR-G806w networking and the control room's service platform. This allows remote control and monitoring of multiple cleaning robots on site. The 806w router also provides WiFi hotspots for on-site control and debugging by maintenance personnel.

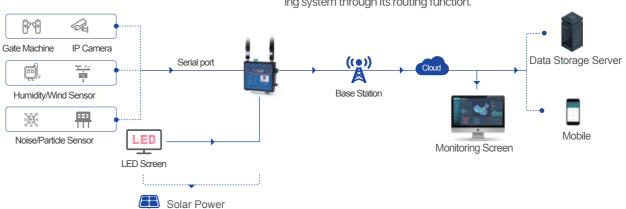






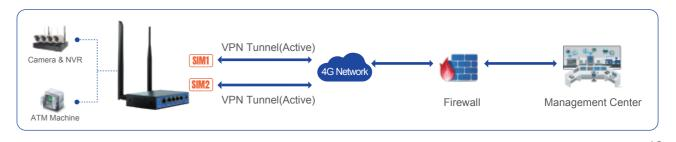
Smart Site

The USR-G806s features routing capabilities along with integrated serial port and GNSS. It can upload data from sensors that monitor temperature, humidity, and wind speed at industrial sites to the server via the 4G modem. This router provides real-time updates on the status of safety detection gates and explosion-proof cameras to the monitoring system through its routing function.



Remote Monitoring of ATM

Terminal ATM machines and IP cameras are connected to the router via Ethernet, access the Internet through 4G network, and establish VPN connections with the management center via the 4G router, forming a unified network with the central system. Terminal ATM machines and IP cameras can communicate directly with the central system's servers. The business data generated by the terminal ATM machines is directly transmitted to the central server's bank central system through the communication channel established by the router, ensuring the security of data communication.









High Protection Remode Management

Dual SIM

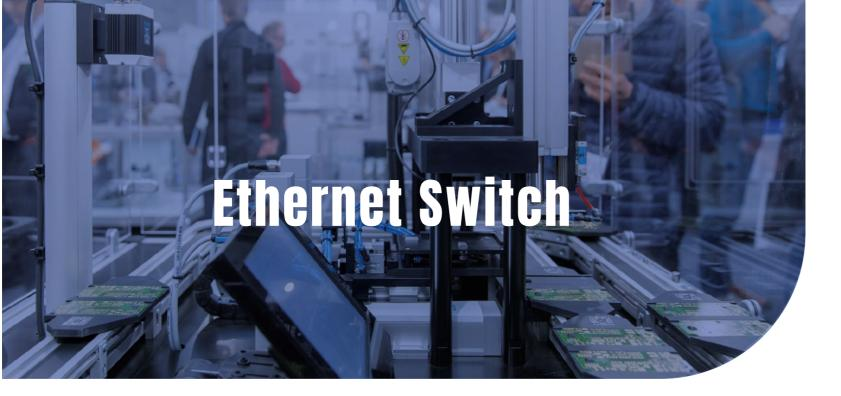


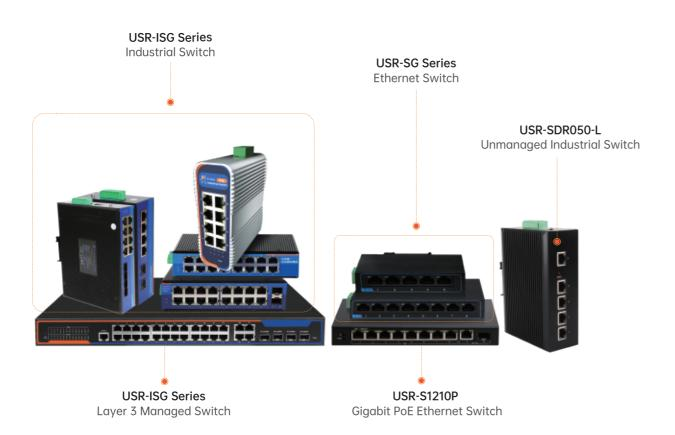
Key Parameters of 5G Routers

Model	USR-G816	U300	NR520X
Appearance			
Frequency Band		18/20/25/26/28/29/30/38/40/41/48/60 17/18/19/20/25/26/28/29/30/32/66/71 3G: B1/2/4/5/8/19	
SIM Slot	2*mini-SIM(2FF)	1*micro-SIM(3FF)	1*Mini-SIM(2FF)
eSIM	Customized	-	
Region		Global	
Ethernet Port	4*10/100/1000 MbpsRJ45 port, 1WAN+3LAN	4*10/100/1000 Mbps RJ45 port, 1WAN/LAN+2LAN	1*10/100/1000 Mbps RJ45 port, WAN/LAN
WiFi Standard	Dual band WiFi 5, 802.11 a/b/g/n/ac	Dual band WiFi6, 802.11a/b/g/n/ac/ax	Dual band WiFi6, 802.11a/b/g/n/ac/ax
WiFi Mode	AP/STA/AP+STA	AP/STA/AP+STA	AP/STA/AP+STA
Serial Port	1*RS485/232		
GNSS	Customized	-	
VPN	PPTP, L2TP	IPSec、L2TP、PPTP	IPSec、L2TP、PPTP
Power Supply	DC 9-36V	DC 12V	48V PoE(802.3at)
EMC Protection	IEC61000 level 3	IEC61000 level 2	IEC61000 level 3
Operating temperature	-35°C ~ +75°C	-10°C~+45°C	-40°C~+70°C
Housing	Metal housing, IP30 protection	Metal housing, IP30 protection	Plasic housing, IP67 protection
Installation	Desktop, wall mounting and DIN-rail mounting	Desktop, wall mounting	Pole mounting
Dimensions(mm)	125.0*103.0*45.0mm (L*W*H, antenna pedestal, terminal block and DIN Rail are not included)	170.8*86*31.2mm (L*W*H, antenna pedestal is not included)	263.6*198.46*82mm

Key Parameters of 4G Routers

Model	USR-G805s	USR-G806w	USR-G806s	USR-G809	USR-G781	USR-G805
Appearance	Takes .				A STATE	
Frequency Band	LTE Cat 4: B1/2/3/4/5/7/8/12/13/18/19/20/25/26/28/66/34/38/39/40/41 3G: B1/2/4/5/6/8/19 2G: B2/3/5/8			-EAU version LTE Cat 4: B1/3/5/ 7/8/20/28/38/40/41 3G: B1/5/8	-E version LTE CAT4: B1/3/ 5/7/8/20/38/40/41 3G: B1/5/8 2G: B3/B8	ECAUX version LTE Cot4: B1/2/3/4/ 5/7/8/28/40 3G: B1/2/4/5/8 2G: B2/3/5/8
				2G: B3/5/8	-AU version: LTE Cat4: B2/4/12 3G: B2/4/5	ECEUX version: LTE Cat4: B1/3/7/8/2 0/28A/38/40/41 3G: B1/8 2G: B3/8
SIM Slot	2*nano-SIM(4FF)	1*nano-SIM(4FF)	1*mini-SIM(2FF)	1*mini-SIM(2FF)	1*mini-SIM(2FF)	1*mini-SIM(2FF)
eSIM	Customized					
Region	Global			Europe	-E: EMEA & APAC, -AU: Australia & Latin America	-ECAUX: Australia & Latin America & New Zealand & Taiwan -ECEUX: EMEA & Thailand & India
Ethernet Port	5*10/100 Mbps RJ45 port, 1WAN+1WAN/ LAN+3LAN	3*10/100 Mbps RJ45 port, 1WAN/LAN+2LAN	2*10/100 Mbps RJ45 port, 1WAN/LAN+1LAN	4*10/100 Mbps RJ45 port, 1WAN/LAN+3LAN	2*10/100 Mbps RJ45 port, 1WAN/LAN+1LAN	1*10/100 Mbps RJ45 port, 1LAN
WiFi Standard		2.4G, 802	2.11b/g/n			
WiFi Mode	AP/STA/AP +STA	AP/STA/AP +STA	AP	AP		
Serial Port			1*RS485	1*RS232/485	1*RS232/485	
IO				2*Digital input 2*Digital output		
GNSS			√	Customized	Customized	
SMS	1		√	1	√	
Power Supply	DC 9-36V	DC 9-36V	DC 9-36V	DC 9-36V	DC 9-36V	DC 9-36V
EMC Protection	IEC61000 level 2	IEC61000 level 3	IEC61000 level 2	IEC61000 level 3	IEC61000 level 3	IEC61000 level 2
Operating temperature	-20°C ~ +70°C	-20°C~+70°C	-20°C ~ +70°C	-20°C~+70°C	-35°C~+75°C	-20°C~70°C
Housing			Metal housing, IP30	protection		
Installation	Desktop, wall mounting	Desktop, wall mounting and DIN-rail mounting	Desktop, wall mounting and DIN-rail mounting	Wall mounting and DIN-rail mounting	Desktop, wall mounting	Desktop, wall mounting, DIN-rail mounting
Dimensions (mm)	127*84*27 (L*W*H)	104*102*28 (L*W*H)	112*84*25 (L*W*H)	125*103*45 (L*W*H)	123*112*28 (L*W*H)	86*70*25 (L*W*H)











Self-healing Ring Network



High Speed



Fiber and Copper Ports

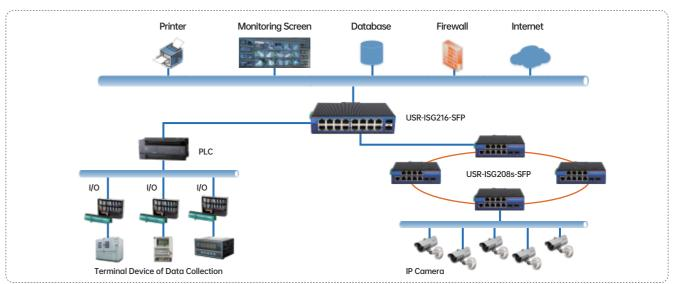


High Protection Capability



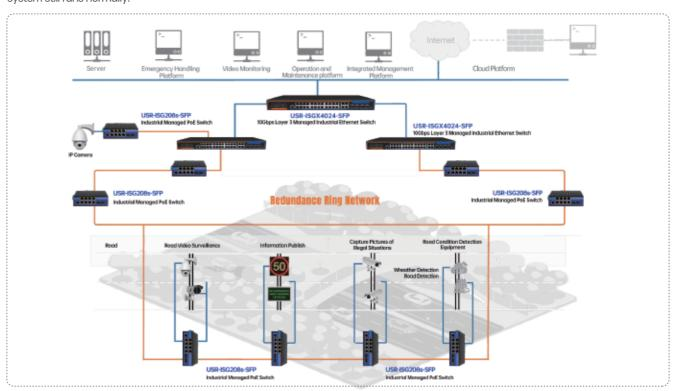
Industrial Automation

The smart factory focuses on uploading data from sensors, PLCs, collection and detection equipment through a collection gateway. It uses MES and other server-side systems for data analysis and business processing. Gigabit industrial ring network switches provide networking and service access, while the carrier-grade Self-Healing ring network, based on ERPS, ensures service redundancy protection with a 50ms recovery time.



Smart Transportation

Highway road monitoring system is mainly composed of traffic police monitoring, signal control, vehicle speed measurement, weather detection, variable speed limit board and so on. 10 Gigabit + Gigabit industrial ring network switches are used for networking and service access. The 50ms ring network self-healing ensures that all services have several redundant links. If a single point or segment fails, the system still runs normally.



Industrial Switch

Model	USR-ISF005	USR-ISG005	USR-ISF008	USR-ISG008	USR-ISG008P	USR-ISG016
Appearance	1000			:	*******	*******
Feature	5 RJ45 Ports, 100M	5 Gigabit RJ45 Ports	8 RJ45 Ports, 100M	8 Gigabit RJ45 Ports	8 Gigabit RJ45 Ports with PoE	16 Gigabit RJ45 Ports
Power Supply	D	C9.6-60V, Redun	dant Power Suppl	У	DC48-57V passive PoE, Redundant Power Supply	DC12~52V, Dundant Power Supply
EMC Protection		IEC600	0 Level 3		IEC6000	Level 4
Operating Temperature		-40~7	75°C		-40 ~ 8	35°C
Housing			Alumin	um Housing		
Installation		Desktop/DIN Rail Mounting				
Dimensions (mm)	118*96*47.5			156*113*48	191*144*46	
Web Configuration			Not S	Supported		

Model	ISG108P-SFP	ISG204-SFP	ISG208s-SFP	ISG216-SFP	ISG2024P-SFP	ISGX4024-SFP
Appearance	*****		*****		HIMINING	
Feature	Gigabit PoE Ports 1 SPF+8 RJ45 Unmanaged	Gigabit Ports, 2 SPF+4 RJ45, Layer 2 Managed	Gigabit Ports, 2 SPF+8 RJ45, Advanced Layer 2 Managed	Gigabit Ports, 2 SPF+16 RJ45, Unmanaged	Gigabit PoE Ports, 2 SPF+24 RJ45, Layer 2 Managed	10 Gigabit Ports, 4 SPF+24 RJ45, Layer 3 Managed
Power Supply	DC48-57V Passive PoE, Redundant Power Supply	Passive PoE, Redundant Power DC12~52V, Dundant Power Supply				DC36 ~ 72V AC/DC110 ~ 240V
EMC Protection			IEC61000 L	evel 4		
Operating Temperature		-40~85	°C		-40 ~	80°C
Housing			Aluminum F	lousing		
Installation		Desktop/DIN Rail	Mounting		1U Rack	Mounting
Dimensions (mm)	143*101*44	144*104*48	144*104*48	176*136*47	442*325*44	442*194*44
Web Configuration	√				1	1
Layer 2 Managed	VLAN, ERPS Ring Protocols Supported			VLAN, Ring Protoco		
Routing Protocols					Static and Dynamic Routing Protocols	

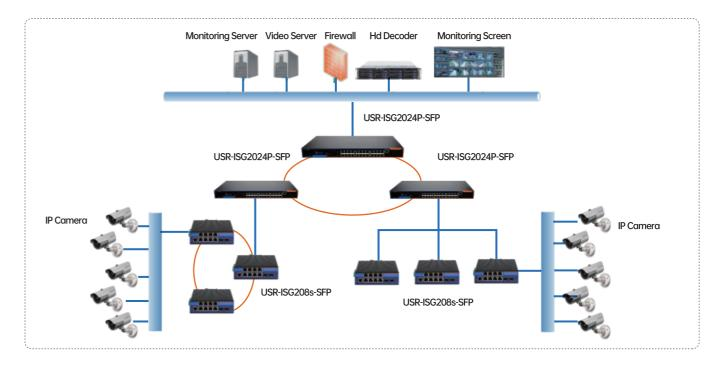
Business Switch



Model	USR-SF1005	USR-SG1005	USR-SF1008	USR-SG1008	USR-S1210P
Appearance	le es		**********		
Feature	5 RJ45 Ports, 100M	5 Gigabit RJ45 Ports	8 RJ45 Ports, 100M	8 Gigabit RJ45 Ports	8 Gigabit RJ45 Ports with PoE, 1 Gigabit uplink RJ45 & 1 uplink SPF
Power Supply		12V1A, termino	al block connector		DC54V/1.2A(DC54VI2.4A optional) POE 48V 802.3af/at<30W
EMC Protection			Low protection	on level	
Operating temperature			-5~45°(C	
Housing			Mental Hou	using	
Installation	Desktop/DIN Rail Mounting Desktop				
Dimensions(mm)	100*77*26 140*90*26			200*100*26	
Web Configuration					

| Application of Smart City

Smart cities should meet the needs of image monitoring for public security management, urban management, disaster accident warning, traffic, security, etc., and use the "digital, networked, integrated, and intelligent" safe city monitoring to maintain a good social security environment. The use of ten gigabit + Gigabit industrial ring network switch for networking and service access, carrier-grade 50ms self-healing ring network based on ERPS, security cameras and other terminal equipment for service access and protection.















Dual Band WiFi 6



IP67 Waterproof

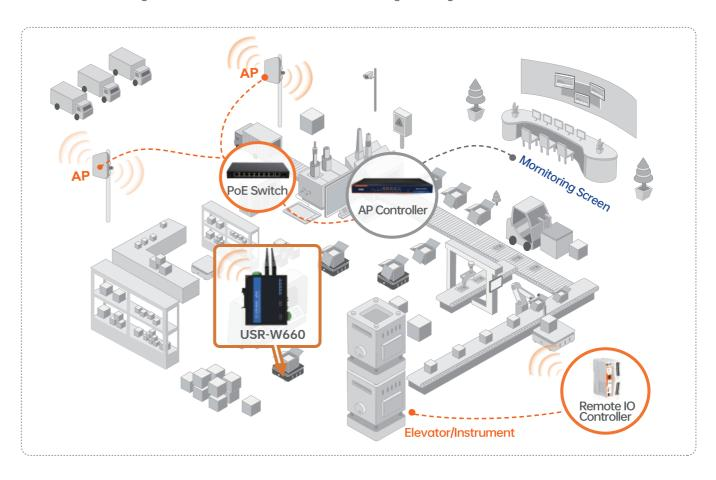


Encryption Protection

Factory Network Application

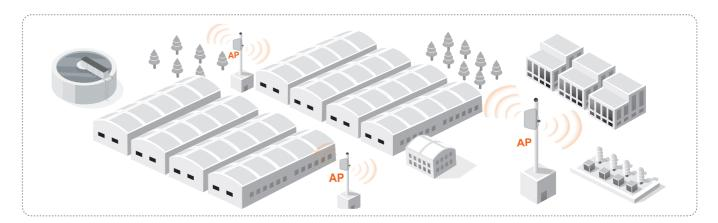


With the AP, AC and PoE switch provided by PUSR, the wireless dual-band anti-interference WiFi 6 network is constructed. The AGV robot car is loaded with WiF6 client USR-W660, based on 802.11kvr protocol, to realize seamless roaming between multiple aps and always working in the same LAN. With linkage wireless network IO controller to achieve elevator/gate management.



Breeding Park Hotspot Coverage

For the hot spot coverage in the breeding park, there are stringent requirements for waterproof and dustproof capabilities of the products. The NR520X model, equipped with an IP67 protection rating, supports the insertion of a SIM card to eliminate the need for network cables. It provides the park with high-speed, low-latency internet access, allowing handheld terminals and mobile phones to connect to the park's hot spots for online interaction. This solution offers an efficient and stable network for the digital management of the park.



Key Parameters of AP

Model	AP310i	AP(NR)520X	AP (NR) 530X	
Appearance			= =	
WiFi 6	AX3000 (2.4G+5G)	AX3000 (2.4G+5G)	AX7800 (2.4G+5G ¹ +5G ²)	
5G NR		J	4	
Ethernet Ports	1*2.5GWAN+1*1GLAN	1*1GWAN/LAN	1*2.5GWAN/LAN	
PoE	√ (WAN)	1	√	
Dimension (mm)	190*190*40	263.6*198.46*82	263.6*198.46*82	
EMC		IEC61000 Class B Level 3		
Operating temperature	0°C~+40°C	-40°C~+70°C	-40°C~+70°C	
Installation	Ceiling/Wall Mounting	Pole Mounting	Pole Mounting	
IP Rating	IP30	IP67		

Key Parameters of AC

Model	AC200	AC1000
Appearance		NO COLUMN TO THE PARTY OF THE P
Ethernet Ports	1*1G WAN+4*1G LAN	1*1G WAN+4*1G LAN
PoE	√ (PoE out)	
Power Supply	DC53.5V/1.22A	AC100~240V 50/60Hz
EMC	IEC61000 CI	lass Level 2
Operating temperature	0°C ~+45°C	0°C ~+45°C
Installation	Desktop/Wall/DIN Rail Mounting	Desktop/1U Rack Mounting
Dimension (mm)	110*95*25	440*220*44.5

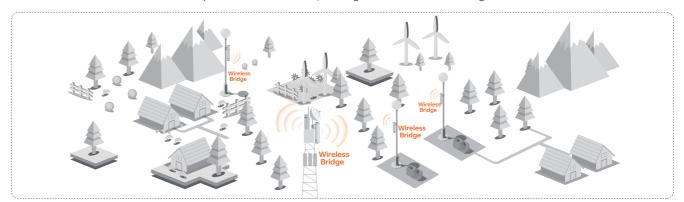
Wireless Bridge Wireless network





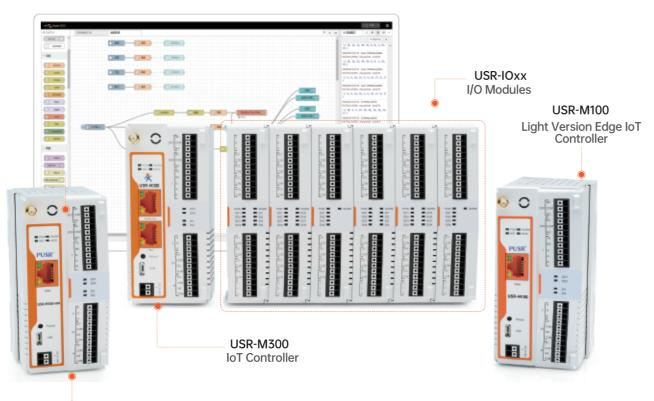
Video Surveillance Solution

In scenarios such as construction sites, park, oil fields, and forests where it is difficult to deploy network cables, wireless bridge technology can be used to transmit video data in place of network cables, offering less interference and longer transmission distances.



Model	ST508E	ST515N		
Appearance	10			
Max Coverage(P2P)	Recommanded: 1KM Max: 2KM	Recommanded: 3KM Max: 5KM		
Max coverage(P2MP)	Recommanded: 0.5KM Max: 1KM	Recommanded: 1KM Max: 3KM		
Antenna	8dBi	15dBi		
Dimension(mm)	141*77.5*53	158*97*38		
Installation	Wall/Pole mounting	Pole Mounting		
Operating temperature	-40°C ~ +70°C			
EMC	IEC61000 Class B Level 3			
Power Supply	12 ~24V DC Passive POE			
Power Adapter	100~ 24	40 VAC		
Max Consumption	4.5	W		
Ethernet port	1*W	'AN		
Protocols	Static IP, DI-	HCP, PPPoE		
PoE	PoE in			
IP Rating	IP64	IP66		
Max Points	64			
Wireless protocol	IEEE802.11n/a, iPoll(Based on TDMA)			
Wireless frequency	4.9Ghz	~6Ghz		
		22		





USR-M100-HM Harmony OS









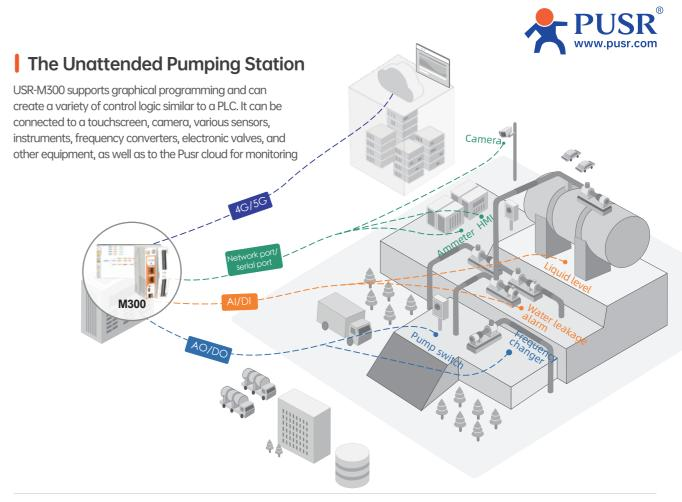


Rich Protocols

Node-RED

IO Extendable

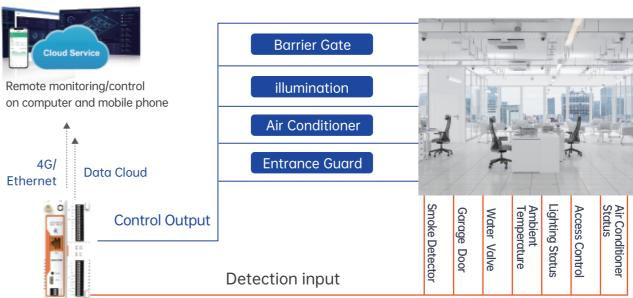
Data Security





Intelligent Building Monitoring

USR-M100 can control solenoid valves, lighting, and access control systems. It supports the edge collections of the environmental and energy data, and connects to the server via MQTT.



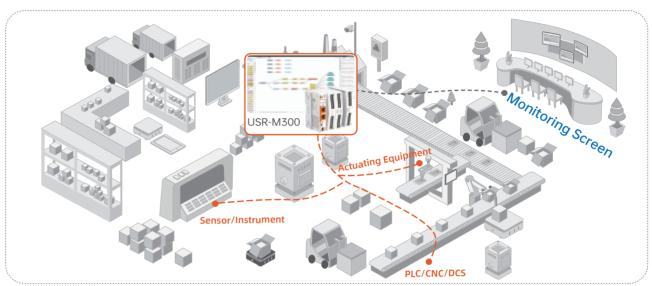


Gateway Key Parameter

Model	USR-M300	USR-M100	USR-M100-HM
Appearance			TO THE
OS	Linux, MIPS architecture	RT-Thread	Open Harmony
Frequency Band (4G version)	4G: B1/2/3/4/5/7/8/12/13/18/19/20 /25/26/28/66/34/38/39/40/41 3G: B1/2/4/5/6/8/19 2G: B2/3/5/8	4G: B1/3/5/7/8/20/28/38/40/41 3G: B1/5/8 2G: 850/900/1800	4G: B1/2/3/4/5/7/8/12/13/18/19/20 /25/26/28/66/34/38/39/40/41 3G: B1/2/4/5/6/8/19 2G: B2/3/5/8
SIM Slot		1*micro-SIM	
Region	Global	Europe, Asia, Africa, Oceania, Brazil	Global
Ethernet Port	2*10/100 Mbps RJ45 port, 1WAN/LAN+1LAN	1*10/100 Mbps RJ45 port	1*10/100 Mbps RJ45 port
Serial Port	1*RS232/485 + 1*RS485	1*RS232/485 + 1*RS485	1*RS232/485, 1*RS485
Ю	2*DO+2*DI+2*AI+ extendable module	2*DO+2*DI+2*AI+ extendable module	2*DO+2*DI+2*AI+ extendable module
GNSS	1	Customized	1
VPN	OpenVPN/PPTP/L2TP		
Edge Computing Point	2000	300	1000
Communication Protocol	MQTT/TCP/HTTP	MQTT/TCP/HTTP/UDP	MQTT/TCP/HTTP
Active Reporting	Multiple Groups, JSON (8K)	1 Group, JSON(2K)	Multiple Groups, JSON(8K)
Downlink Protocol	Modbus TCP/RTU, DLT645/07, rich PLC protocol	Modbus TCP/RTU, DLT645/07	Modbus TCP/RTU, DLT645/07
Uplink Protocol	Modbus TCP/RTU, BACnet, OPC UA, Json	Modbus TCP/RTU, Json	Modbus TCP/RTU, Json
Node-RED	1		
Data Storage	2G	4K	SD card
Linkage Control Event	Up to 50	Up to 10	Up to 30
Power Supply		DC 9~36V	
EMC Protection		IEC61000 level 3	
Operating temperature	-20°C ~ +70°C	-25°C ~ +75°C	-20°C ~ +70°C
Housing		ABS housing, IP 30 protection	
Installation		Din rail mounting, wall mounting	
Host Dimensions (mm)		79.6*58*110	

Node-RED: Control the Entire Factory Process

The USR-M300 features an embedded Node-RED framework, allowing for graphical programming through drag-and-drop functionality. This enables quick creation of data collection, calculations, linkages, periodic execution, and other logic, ensuring complete control over the entire business process



Key Parameters of the Extended

Model	USR-104040	USR-100440	USR-100080	USR-108000	USR-100404
Appearance					
Power Input Range	DC12-24V	DC12-24V	DC12-24V	DC12-24V	DC12-24V
No. of DI	4	0	0	8	0
No. of Al	0	4	0	0	4
No. of DO	4	4	8	0	0
No. of AO	0	0	0	0	4
Type of Al		Current			Current
Signal range of Al		4~20mA			4~20mA
Voltage range of DI	9~36V			9~36V	
Type of DO	Relay	Relay	Relay		
Capability of DO	3A	3A	3A		
Type of AO					Current / Voltage
Signal range of AO					4-20mA0-10V
Communication port	RS485	RS485	RS485	RS485	RS485
Support extendable	√	√	√	√	√
Dimensions(mm)	79.6*28*110	79.6*28*110	79.6*28*110	79.6*28*110	79.6*28*110













Qual-core ARM Open Source

Linux OS

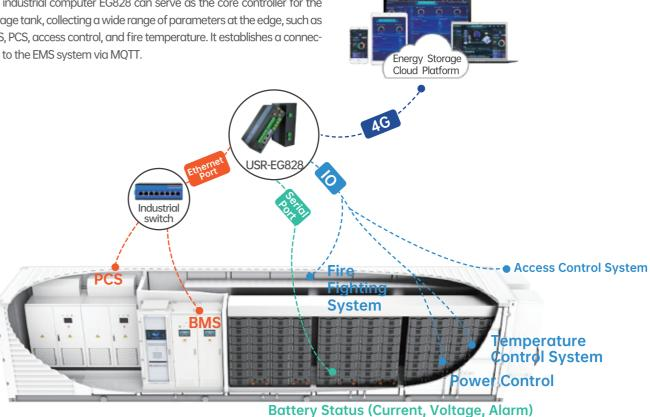
Arduino

Rich Interface



| Application of Industrial Computer in **Storage Tank Monitoring**

The industrial computer EG828 can serve as the core controller for the storage tank, collecting a wide range of parameters at the edge, such as BMS, PCS, access control, and fire temperature. It establishes a connection to the EMS system via MQTT.



| Key Parameters of the Open Source Controller

Model	USR-EG828	USR-EG118		
Appearance				
Processor	Quad-Core ARM Architecture	ESP32		
GPU	ARM G52 2EE GPU			
OS	Linux	RTOS		
4G	Global 4G Module			
Ethernet Port	2*10/100 Mbps RJ45 port, 1*WAN/LAN+1*LAN	1*10/100 Mbps RJ45 port		
WiFi	2.4G, 802.11b/g/n	2.4G, 802.11b/g/n		
Serial Port	2*RS232, 2*RS485	1*RS232/485		
I/O	4*Al, 4*Dl, 2*DO	2*DO, 1*AI, 1*DI		
USB	1*USB2.0, 1*USB3.0			
CAN	1*CAN			















Global Version MQTT+SSL

L DIN Rail/ Wall Mounting


Modbus Gateway





New Energy Vehicle Charging Pile System

Serial 4G modems are ideal for data transmission in the charging pile system. Operational data from charging piles can be quickly uploaded to the cloud using the 4G modem, enabling centralized management and the development of an intelligent charging service platform, which enhances user experience and operational efficiency.





Distribution Box Data Acquisition Network Transmission

The compact size of the USR-DR154 makes it easy to use in tight spaces. It can quickly transmit electricity consumption data to the control room in real time via Modbus or to the cloud using MQTT, effectively reducing costs.



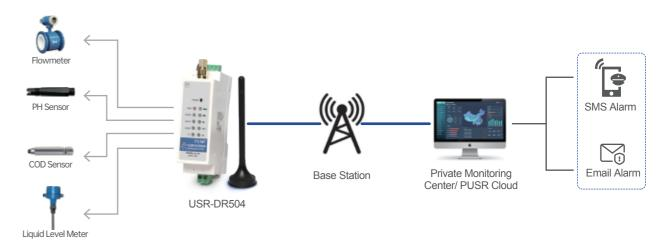


Key Parameters for 4G Modems

Model	USR-G786-G	USR-G771-E	USR-DR504-G	USR-DR502-E	USR-DR154-E
Appearance					1111
Frequency Band	LTE Cat 4: B1/2/3/ 4/5/7/8/12/13/18/ 19/20/25/26/28/ 38/39/40/41 WCDMA: B1/2/4/5/ 6/8/19 GSM: B2/3/5/8	LTE Cat 1: B1/3/7/8/ 20/28 GSM/GPRS/EDGE: 900/1800MHz	LTE Cat 4: B1/2/3/4/ 5/7/8/12/13/18/19/20/ 25/26/28/38/39/40/41 WCDMA: B1/2/4/5/6/ 8/19 GSM: B2/3/5/8	LTE Cat 1: B1/3/7/8/ 20/28 GSM/GPRS/EDGE: 900/1800MHz	LTE Cat 1: B1/3/5/7/ 8/20/28
SIM Slot	1*mini-SIM(2FF)	1*mini-SIM(2FF)	1*micro-SIM(3FF)	1*micro-SIM(3FF)	1*nano-SIM(4FF)
Region	Global	Europe	Global	Europe	Europe
Serial Port	1*RS485/232	1*RS485/232	1*RS485	1*RS485	1*RS485
Communication Protocol	TCP/UDP/DNS/ HTTP/FTP/DNS	TCP/UDP/HTTP/ MQTT/SSL/TLS/DNS	TCP/UDP/DNS/ HTTP/FTP/DNS	TCP/UDP/HTTP/ MQTT/SSL/TLS/DNS	TCP/UDP/HTTP/ MQTT/SSL/TLS/DNS
TCP Server	1		1		√
Modbus Gateway	√	1	1	1	1
SMS	√	1	1	1	
Power Supply	DC 9-36V	DC 9-36V	DC 9-36V	DC 9-36V	DC 5-24V
EMC Protection	IEC61000 level 3	IEC61000 level 3	IEC61000 level 3	IEC61000 level 3	IEC61000 level 2
Operating temperature	-35°C~+75°C	-35°C∼+75°C	-35°C~+75°C	-35°C∼+75°C	-25°C~ +75°C
Housing	Metal housing, IP30 protection	Metal housing, IP30 protection	ABS housing, IP 30 protection	ABS housing, IP 30 protection	ABS housing, IP 30 protection
Installation	Desktop, wall mounting	Desktop, wall mounting	Din rail mounting	Din rail mounting	Din rail mounting
Dimensions (mm)	111.51*94*28 (L*W*H)	82.6*86*25 (L*W*H)	44.5*31.8*13.94 (L*W*H)	44.5*31.8*13.94 (L*W*H)	74*24*22mm (L*W*H)

Wastewater Treatment Monitoring System

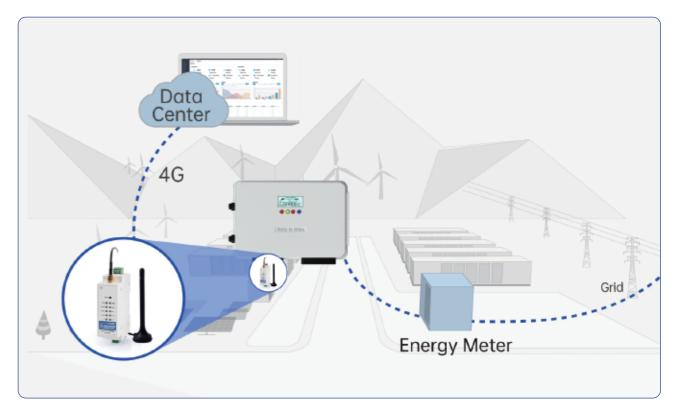
The wastewater monitoring equipment can report data to the data monitoring center in real time using the 4G modem provided by PUSR. Through the cloud platform offered by PUSR, when monitoring data exceeds the threshold, management personnel can be notified via SMS and email for immediate maintenance.



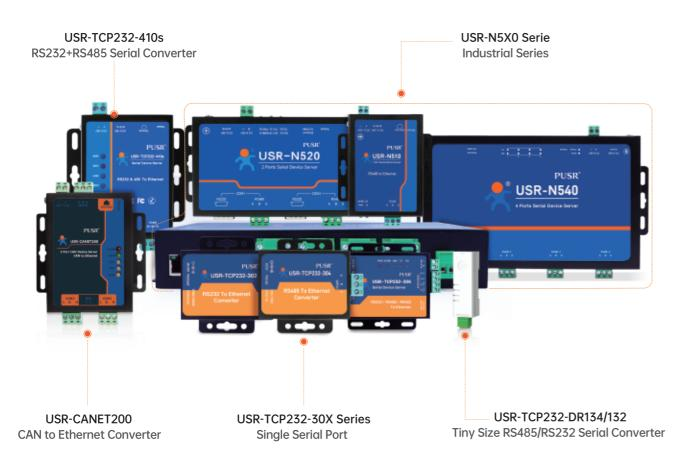


Solar Energy Remote Monitoring

The USR-DR502 supports a variety of network protocols, including TCP/UDP/MQTT (SSL), and can send photovoltaic power generation data to the customer-specified data monitoring center, enabling real-time monitoring of photovoltaic power generation and other information.















Edge Computing Modbu

Modbus Gateway

MQTT+SSL

Multiple Ports

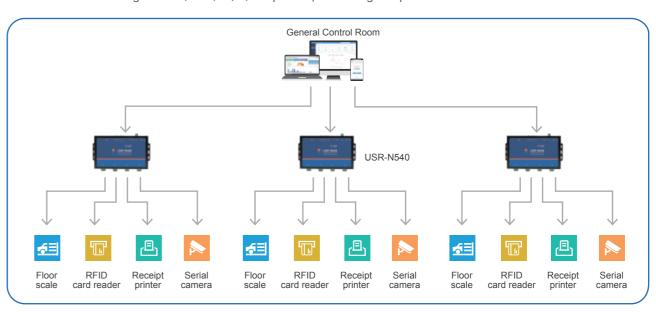




Industrial Weighing Solutions

In the industrial weighing system, in addition to reading the obtained weight through the display instrument on site, the electronic scale also needs transmit the data to the server center through its own serial port.

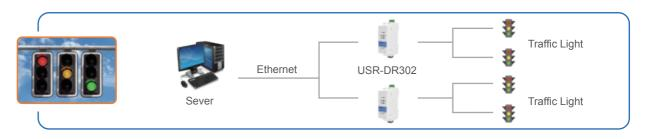
So the solution is composed of Serial Converters, which is convenient for the remote management host to directly read the on-site electronic scale data through the TCP/HTTP/MQTT/UDP protocol, and manage the production status in real time.





Smart Traffic

The serial device server can be used for remote monitoring and control of traffic equipment, control and information exchange of traffic lights, highway toll system and other equipment, providing high-quality travel services and improving the overall operating efficiency of transportation.







WiFi6





Dual Band WiFi 6

Wireless Roaming

RS485/232

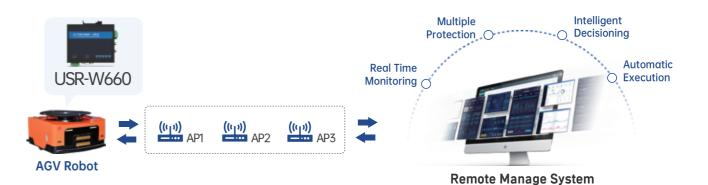
Gigabit Ports





Factory AGV Transportation Solution

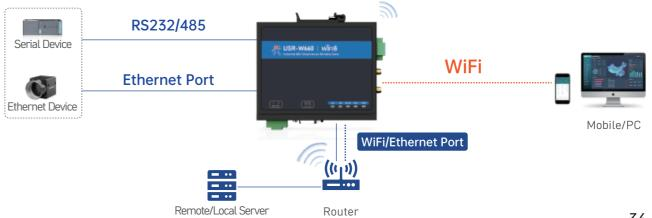
As a new type of intelligent industrial equipment, the AGV car requires low-latency, accurate network data transmission, remote control in harsh environments, etc. W660 provides WiFi6 and Gigabit Ethernet port to ensure high-speed data transmission. USR-W660 also supports fast roaming function, which can ensure real-time, stability control and data reporting for the AGV car.





Smart Factory Data Collection and Transmission

Connect with the serial port/network port equipment in the factory, and upload the equipment operation data to the local monitoring platform or remote platform in real time; the staff can dynamically understand the operation status of the monitored equipment through the monitoring platform.



35 Remote/Local Server Router 36





Wifi Converter Series



Model	USR-W660	USR-W630s	USR-W610	USR-DR404
Appearance	Marco de			
Processor	IPQ6000	QCA9531	MTK7688	MTK7688
Ethernet Port	2*10/100/1000 Mbps RJ45 port, 1WAN/LAN+1LAN	2*10/100 Mbps RJ45 port, 1WAN/LAN+1LAN	1*10/100 Mbps RJ45 port, 1WAN/LAN	1*10/100 Mbp RJ45 port, 1WAN/LAN
WiFi Standard	Dual band WiFi 6, 802.11 a/b/g/n/ac/ax	Dual band WiFi 5, 802.11 a/b/g/n/ac	2.4G, 802.11b/g/n	2.4G, 802.11b/g/n
WiFi Mode	AP/STA/AP+STA	AP/STA/AP+STA	AP/STA/AP+STA	AP/STA/AP+STA
WiFi Roaming	1	-		
Serial Port	1*RS485/232	1*RS485/232	1*RS485/232	1*RS485
Power Supply	DC 9-36V	DC 9-36V	DC 5-36V	DC 5-36V
Communication Protocol	TCP/UDP/HTTP/ MQTT/SSL/TLS/SNMP	TCP/UDP/HTTP/ MQTT/SSL/TLS/SNMP	TCP/UDP/HTTP/ MQTT/SSL/TLS	TCP/UDP/HTTP/ MQTT/SSL/TLS
Modbus Gateway	1	1	1	√
Modbus Poll	4	1	1	1
EMC Protection	IEC61000 level 3	IEC61000 level 3	IEC61000 level 3	IEC61000 level 3
Operating temperature	-25°C ~ +70°C	-25°C ~ +75°C	-40°C ~ +85°C	-25°C ~ +70°C
Housing	Metal housing, IP30 protection	Metal housing, IP30 protection	Metal housing, IP30 protection	ABS housing, IP 30 protection
Installation	Wall mounting, DIN rail mounting	Wall mounting	Wall mounting	DIN rail mounting
Dimensions (mm)	115*94*29 (L*W*H)	110.5*105*26 (L*W*H)	84*84*25 (L*W*H)	109.66*28*64.71 (L*W*H)











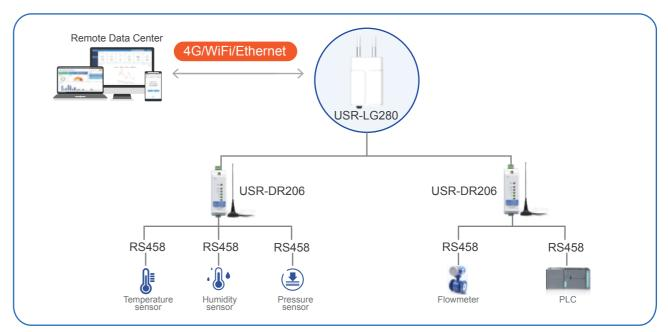






Smart Park

Temperature, humidity, light, PM2.5 and other sensors collect air, traffic flow and other data in the park, and report the collected data to the data monitoring center through the LoRaWAN DTU and LoRaWAN gateway provided by PUSR, so as to conduct real-time monitoring of the dynamic situation of the park to make a rapid response to abnormal situations.





Smart Agriculture

In some remote areas, 4G network is unstable, and remote control of agricultural irrigation and data collection through loRa network can solve the problem well. Point-to-point LoRa radio provided by PUSR can realize point-to-point and point-to-multipoint data transmission, remote agricultural irrigation, soil data collection and so on.



Swarm Mesh Wireless Client

USR-FQ610 is a self-organizing ad-hoc network of autonomous mobile devices that can communicate among 1024 devices without a central controller.



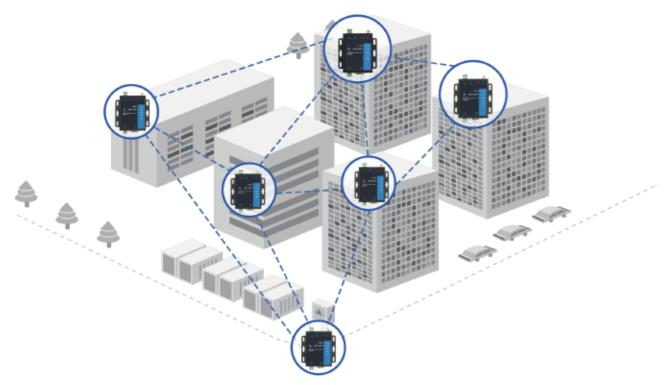
USR-FQ610

- Rapid Networking
- High-speed Data Transmission
- Automatic Relay

Application

Complex Environmental Communication

Factors such as limited resources and complex building structures restrict large buildings, multi-story basements, tunnels, and mines. Ground signals cannot be directly transmitted underground. The swarm mesh (ad hoc) network technology automatically relays wireless networking through portable terminals and introduces signals downward through multi-hop forwarding to quickly achieve ground and underground interoperability.

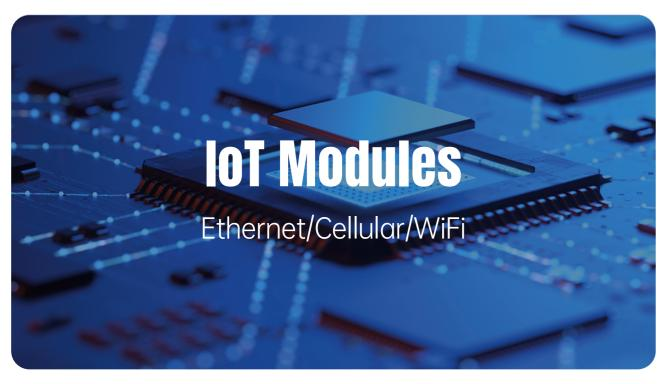





| Key Parameters of Lora/Swarm

Model	USR-LG280	USR-DR206 USR-LG206		USR-FQ610	
Appearance					
LoRa Protocol	Standard LoRaWAN	Standard LoRaWAN	Private LoRa Protocol, Point to Point	Private Swarm	
LoRa Band	AU915	AU915	803-930MHz	902-928MHz	
Cellular Band	LTE Cat 4: B1/2/3/4/5/ 7/8/28/40 WCDMA: B1/2/4/5/8 GSM/EDGE: B2/3/5/8				
Region	Australia, New Zealand, Latin America				
SIM Slot	1*mini-SIM(2FF)				
Ethernet Port	1*10/100/1000 RJ45 port(PoE passive in)			1*10/100 Mbps RJ45 port	
WiFi Standard	2.4G, 802.11b/g/n				
WiFi Mode	AP/STA				
Serial Port		1*RS485	1*RS485/232	1*RS485/232	
Power Supply	1. DC 12V with M12 Connector 2. 802.3 af PoE input	DC 8-24V with terminal block connector	DC 9-36V, terminal block connector or DC socket are optional	DC 9-24V, terminal bloc connector or DC socket are optional	
Communication Protocol	TCP/HTTP/MQTT			TCP/UDP	
Capacity	2000 end nodes				
EMC Protection	Level3	Level 3	Level 3	Level 2	
Operating temperature	-40~+70°C	-40°C∼ +85°C	-30°C~+80°C	-25°C∼+75°C	
Housing	ABS housing, IP 67 protection	ABS housing, IP 30 protection	Mental housing, IP 30 protection	Mental housing, IP 30 protection	
Installation	Wall mounting, pole mounting	DIN-rail ounting	Wall mounting	Wall mounting	
Dimensions(mm)	240*164*90.9(L*W*H)	109.66*64.67*28(L*W*H)	82.5*86*25(L*W*H)	86*82.5*25(L*W*H)	







USR-WiFi232-A2/B2
DIP UART to WiFi Module







Small Volume



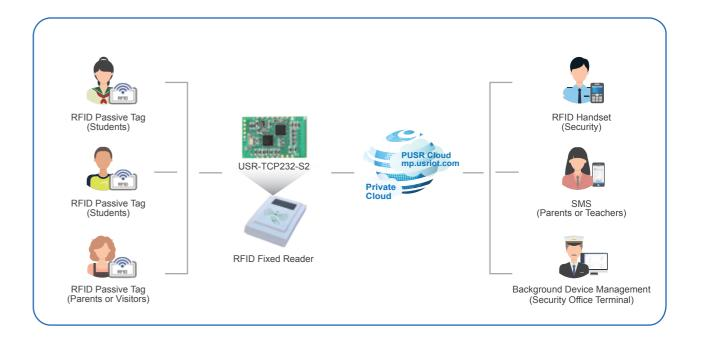
Grade





RFID Reader Solutions

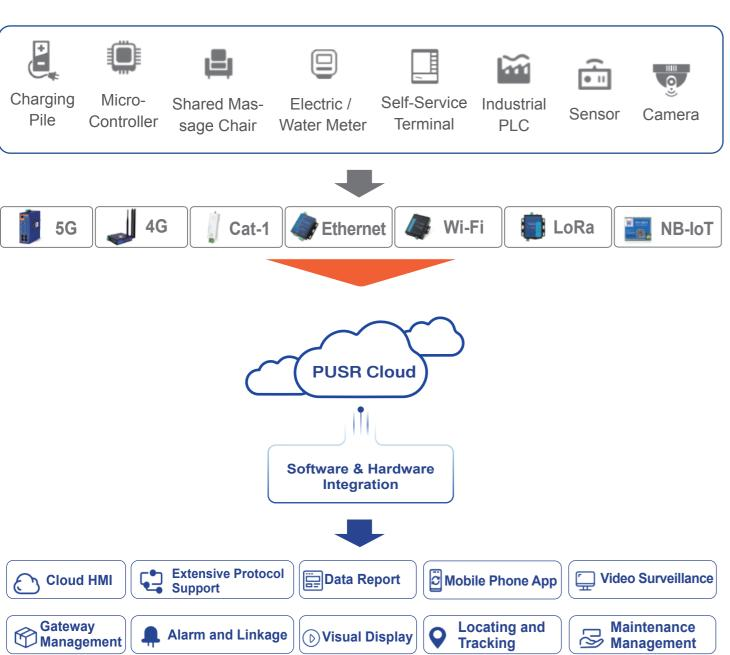
PUSR IOT provides Ethernet modules and embeds them into RFID solutions, which can help schools and parents know the time of arrival and departure of each student. The intelligent RFID system has not only strengthened internal security management, but also provided guarantee for education work.



I Ethernet /4G Module Key Parameters

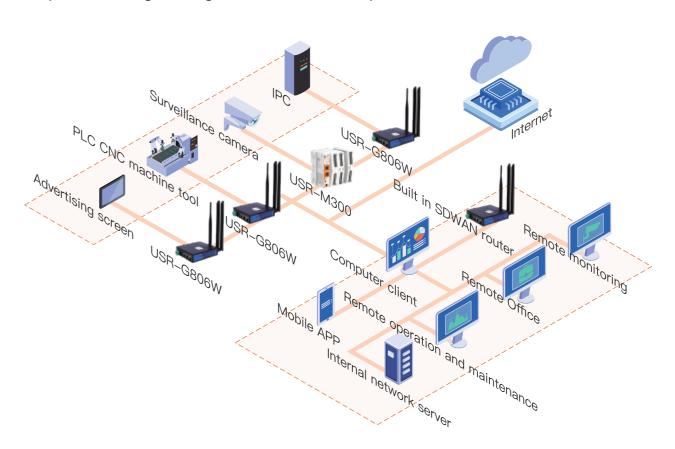
Model	USR-TCP232-E2/ED2	USR-TCP232-T2/S2 USR-K Series		USR-LTE-7S1	
Appearance					
Connectivity	Ethernet	Ethernet	Ethernet	Cellular	
UART	TCP232-E2: 2*TTL TCP232-ED2: 3*TTL	1*TTL	1*TTL	1*TTL	
Communication Protocol	TCP/UDP/HTTP/MQTT	TCP/UDP/HTTP	TCP/UDP/HTTP	TCP/UDP/HTTP/MQTT	
SSL Encryption	√			1	
Modbus Gateway	√	1	K5: K2/K3/K6/K7: √		
Package	DIP	T2: DIP S2: SMT	DIP	DIP	





Network Management

Online remote networking function enables easy network construction and network management through SD-VPN technology. This technology solves the pain points of expensive broadband fees, complex VPN settings, and high technical thresholds required for traditional remote access.



SIM Card





Large R&D and Production Capacity, Customized Development of lot Terminals, and Mass Delivery.

ODM Electronic Design and EMS Electronic Manufacturing Services.

Industry Customized Products:



Water Telemetry Terminal

Serial /IO acquisition, 4G water transmission platform, 427, 651 protocol



Freezer Collection Terminal

485/TTL temperature and humidity, power consumption, WiFi transmission MQTT platform



Instrument Networking Board

485/4~20mA mining pressure liquid level meter, 4G upload



The Campus Water Machine Control Panel

4G Cat.1 on the cloud, docking Alipay payment, TTL signal control



Hotel Service Robot Main Control Board

Top allied WiFi / 4g, bottom allied front-end ports, CAN/ serial sensors



Car Locator

GNSS location, location over cellular networks on the cloud



Breeding Power off Alarm

IO detection power off, power off instant large capacitor to achieve 4G upload



The Cooling/Heating Temperature Control Board

Linkage control valve, temperature control panel lora, 4g transmission

Industry Product



4G/5G Camera: Intelligent multi-link alert ball machine

Key Features	Description
Extendable IPC	Can be connected to an ordinary camera(Only Onvif protocol).
Intelligent Detection	Motion detection & motion tracking.
Alarm	It will send alarm when detecting human movement.
Electronic Fence	Supports user-defined area division of alarm detection areas.
Night Vision	Supports full color and infrared night vision.





DIN-Rail Power Supply: 12V/24V output | 85~264V AC input voltage| -40~70°C

Model	USR-D12-15	USR-D24-15	USR-D12-24	USR-D24-36	USR-D12-54	USR-D24-60
Output Power	15	15	24	36	54	60
Nominal Output Voltage/ Current (Vo/lo)	12V/1.25A	24V/0.63A	12V/2A	24V/1.5A	12V/4.5A	24V/2.5A
Dimensions	90x58x17.5mm		90x35x58mm		90x52x58mm	



Dongle Pocket WiFi

Plug-and-Play, High Speed, Mini Size



N3403 Energy Wete

Modbus RTU, DL/T645



Vibrating Sensor

Triaxial Vibration Monitoring, Temperature Data Collection



Temperature and Humidity Sensor

RS485 Interface, Modbus RTU



Serial Relay Controller

RS232+RS485, DI, DO, AI



MORE>

Sensors/Controller/Solar Panel...



QUALITY ASSURANCE













Welcome

Jinan Headquarters: Ceibs Alumni Industrial Building, No.3 Maoling Mountain Road, Lixia District, Jinan City Jinan Production Base: Ji 'nan Century Avenue 2566 Dia double Innovation Industrial Park Suzhou Production Base: Fumin Industrial Park, No.818 Songjia Road, Wuzhong District, Suzhou

